(Please write clearly in	block capitals.	
	Centre number	Candidate number	
	Surname		
	Forename(s)		
	Candidate signature		/

GCSE ADDITIONAL SCIENCE CHEMISTRY

Foundation Tier Unit Chemistry C2

Wednesday 15 June 2016

Afternoon

Time allowed: 1 hour

Materials

For this paper you must have:

- a ruler
- the Chemistry Data Sheet (enclosed).

You may use a calculator.

Instructions

- Use black ink or black ball-point pen.
- Fill in the boxes at the top of this page.
- Answer all questions.
- You must answer the questions in the spaces provided. Do not write outside the box around each page or on blank pages.
- Do all rough work in this book. Cross through any work you do not want to be marked.

Information

- The marks for questions are shown in brackets.
- The maximum mark for this paper is 60.
- You are expected to use a calculator where appropriate.
- You are reminded of the need for good English and clear presentation in your answers.
- Question 6(d) should be answered in continuous prose. In this question you will be marked on your ability to:
 - use good English
 - organise information clearly
 - use specialist vocabulary where appropriate.

Advice

• In all calculations, show clearly how you work out your answer.

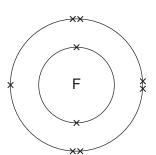






1 (a) Figure 1 shows the arrangement of electrons in a fluorine atom.

Figure 1



1 (a) (i) In which group of the periodic table is fluorine?

[1 mark]

Group _____

1 (a) (ii) Complete Table 1 to show the particles in an atom and their relative masses. [2 marks]

Table 1

Name of particle	Relative mass
Proton	
Neutron	1
	Very small

1 (a) (iii) Use the correct answer from the box to complete the sentence.

[1 mark]

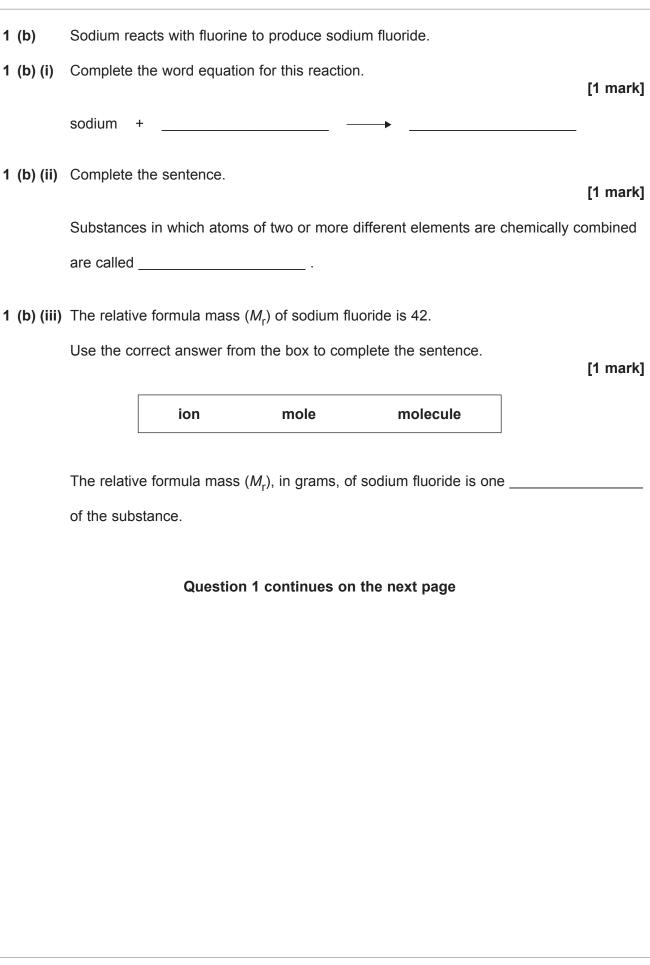
alkalis alloys isotopes

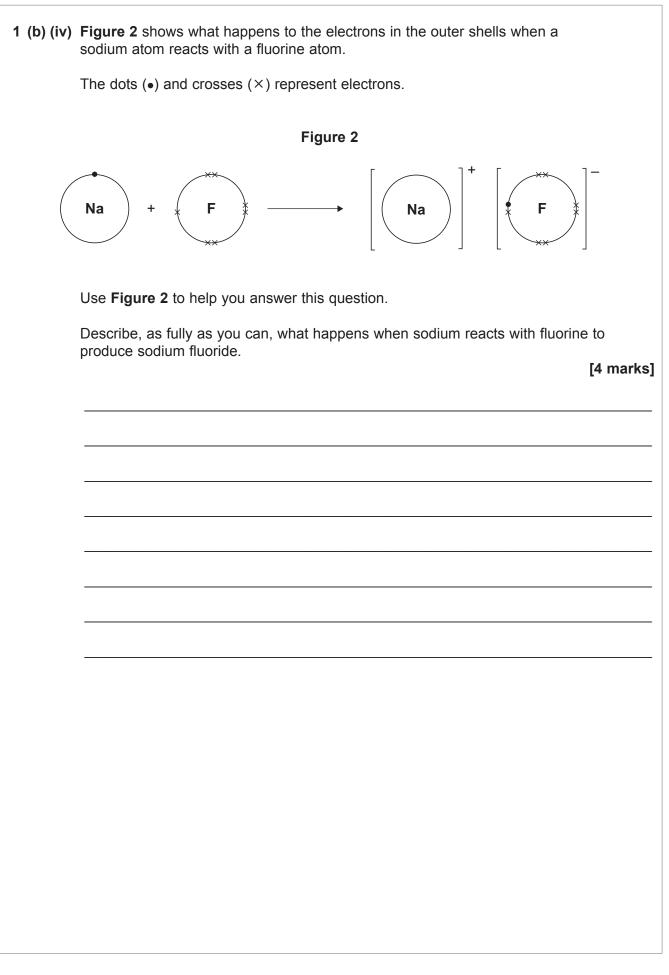
Atoms of fluorine with different numbers of neutrons are called _____



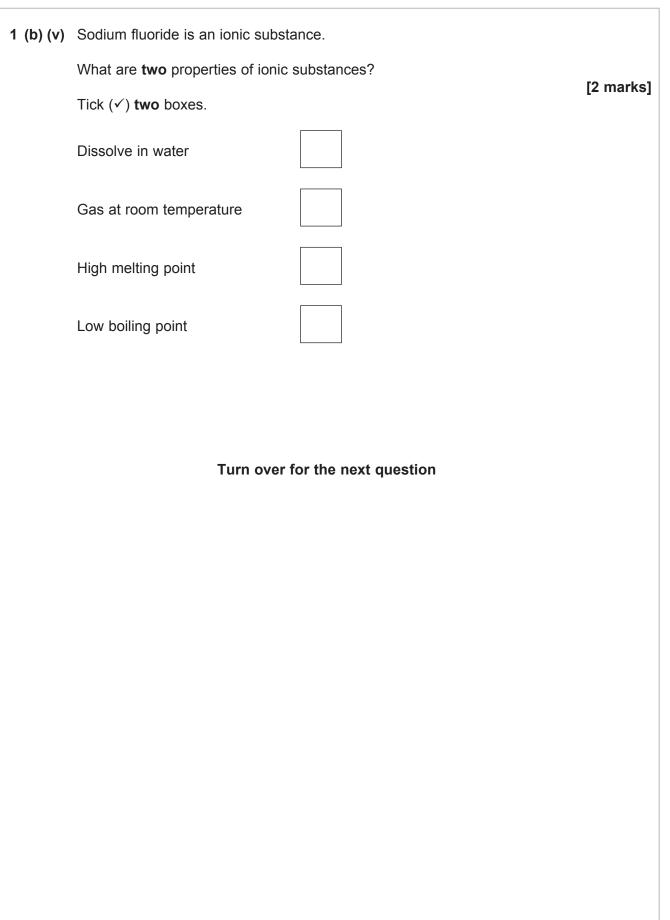
Answer all questions in the spaces provided.

.











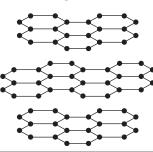
2 This question is about substances containing carbon atoms. Diamond is made of carbon atoms. 2 (a) 2 (a) (i) Diamond is used for tips of drills. Figure 3 shows a drill. Figure 3 Give one reason why diamond is used for tips of drills. **2 (a) (ii)** Diamond nanoparticles can be made. Use the correct answer from the box to complete the sentence. hundred million thousand

Nanoparticles contain a few ______ atoms.

2 (b) Graphite is made of carbon atoms.

Figure 4 shows the structure of graphite.





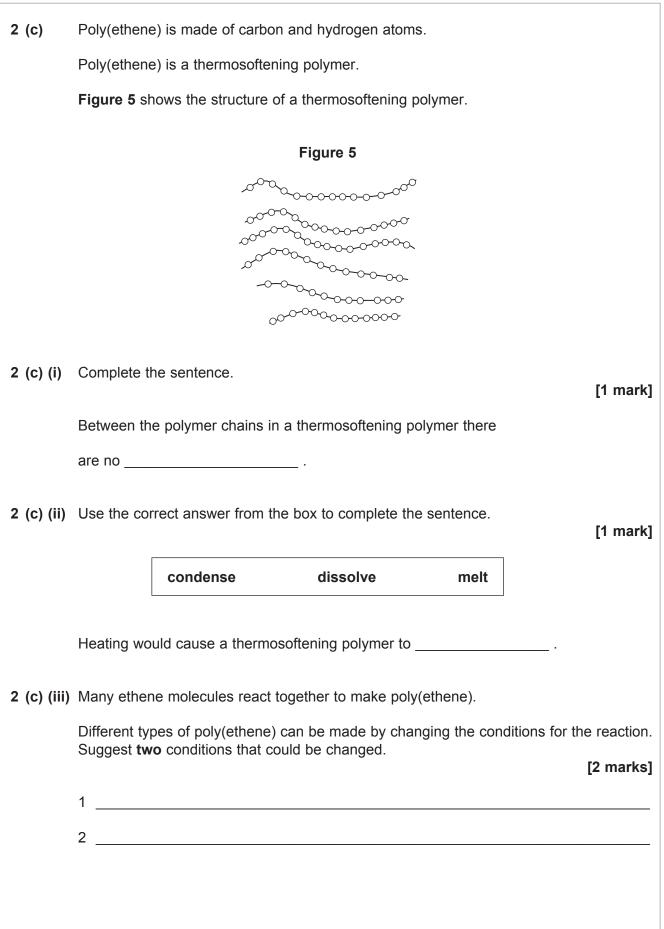


[1 mark]

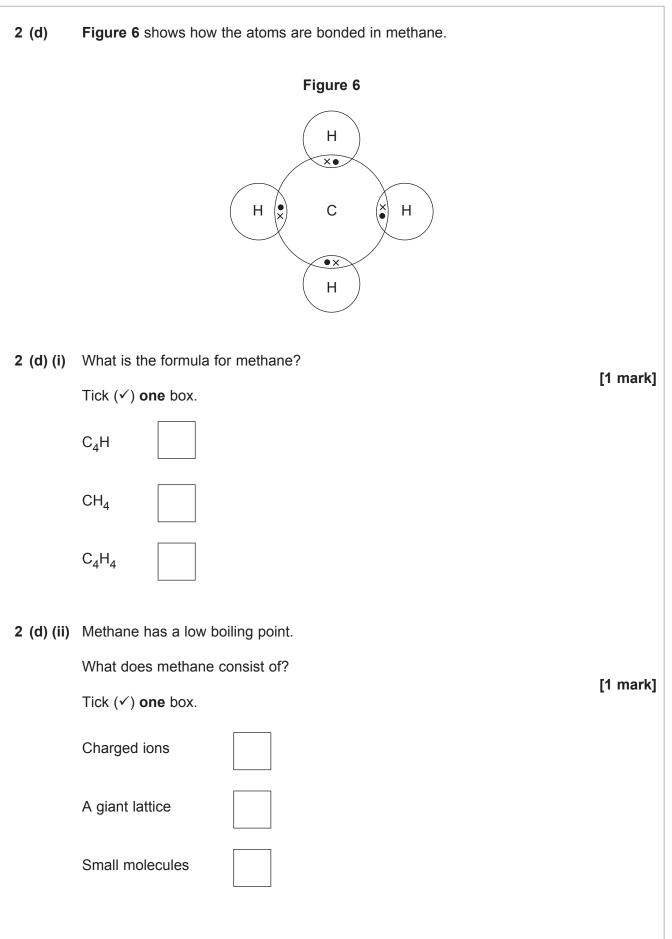
[1 mark]

2 (b) (i)	What type of bonding does graphite have?	[1 mark]
	Tick (✓) one box.	
	Covalent	
	Ionic	
	Metallic	
2 (b) (ii)	How many carbon atoms does each carbon atom bond to in graphite?	[1 mark]
	Tick (✓) one box.	
	1	
	2	
	3	
	4	
2 (b) (iii)	What is a property of graphite?	[1 mark]
	Tick (✓) one box.	
	Dissolves in water	
	Has a low melting point	
	Soft and slippery	
	Question 2 continues on the next page	



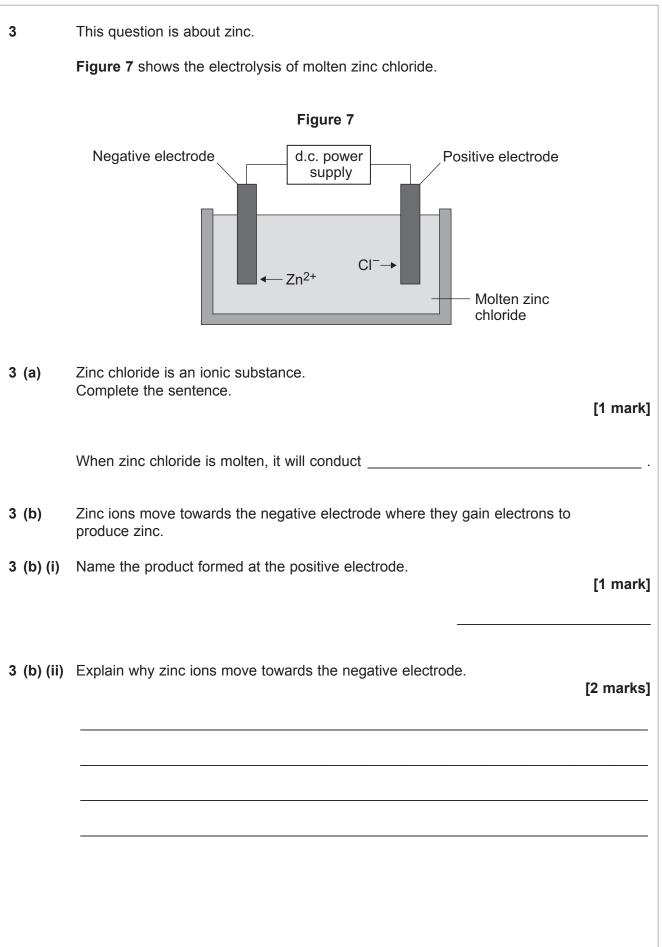




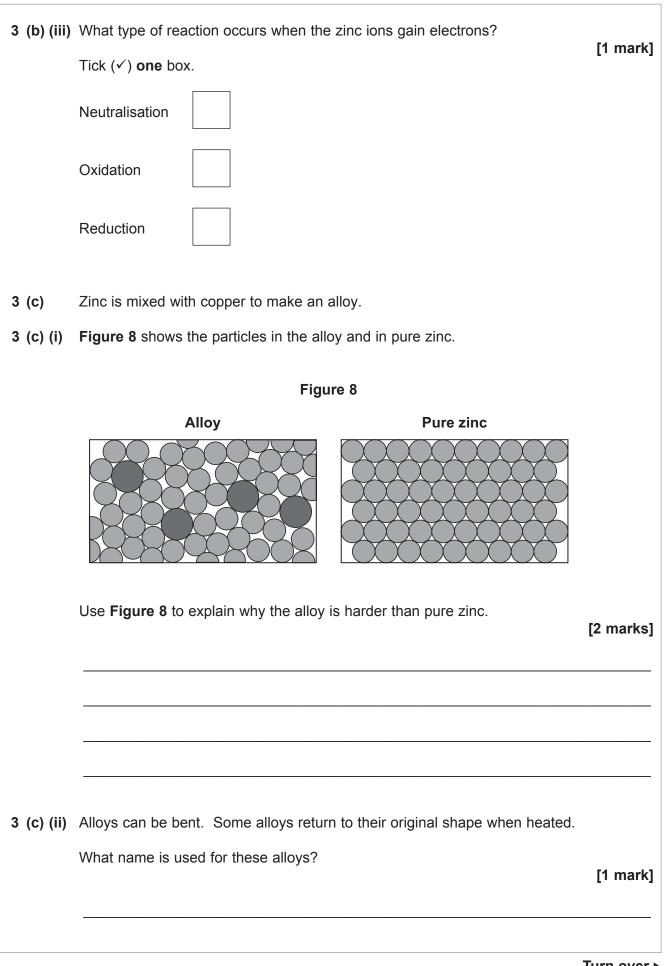




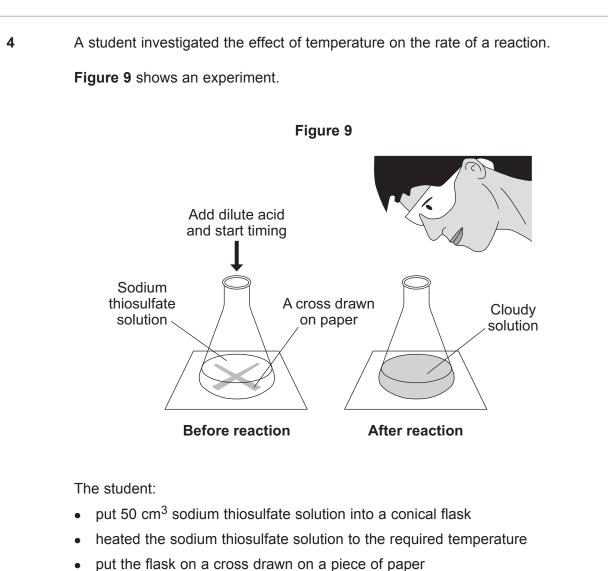
Turn over ►





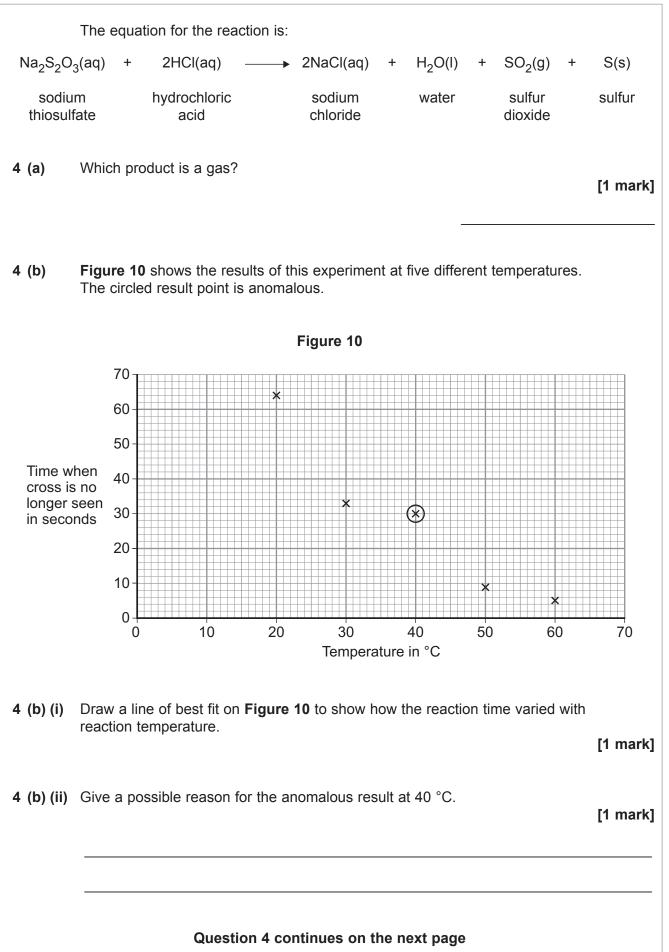






- added 5 cm³ dilute hydrochloric acid and started a stopclock
- stopped the stopclock when the cross could no longer be seen
- repeated the experiment at different temperatures.



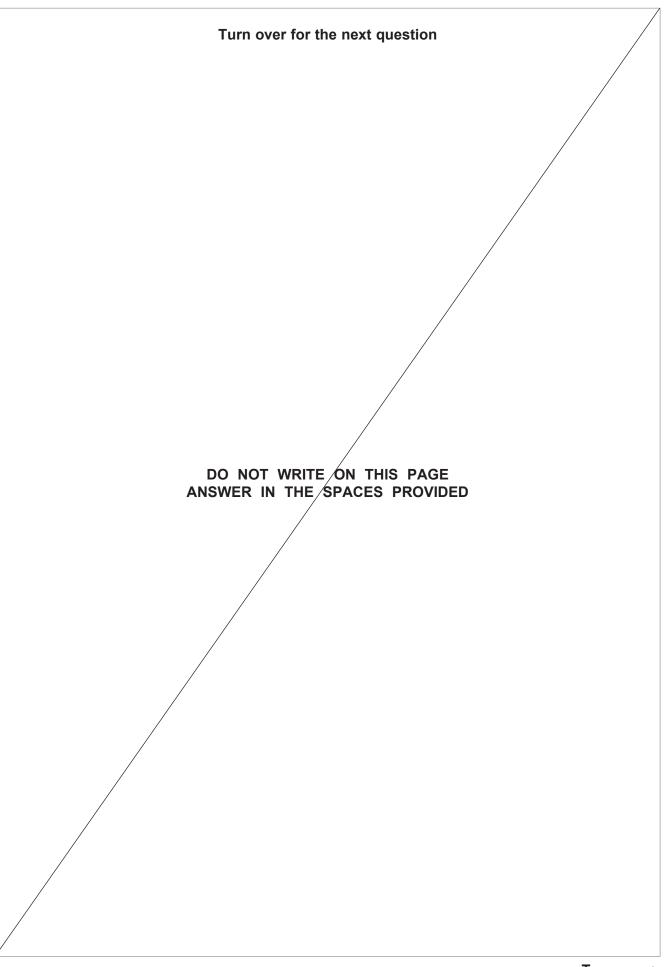


Turn over ►



4 (b) (iii)	The reaction at 20 °C produced 0.32 g of su	lfur in 64 seconds.
	Calculate the rate of the reaction at 20 °C u	sing the equation:
	Rate of reaction =	time [2 marks]
		-
	Rate of r	eaction = grams per second
4 (b) (iv)	Give two reasons why the rate of the reaction	-
	Tick (✓) two boxes.	[2 marks]
	The particles move faster.	
	The particles collide less often.	
	All the particles have the same energy.	
	The particles collide with more energy.	
	The number of particles increases.	
4 (b) (v)	Use the correct answer from the box to com	plete the sentence. [1 mark]
	activation collision	exothermic
	The minimum amount of energy particles m	ust have to react is called
	the energy.	



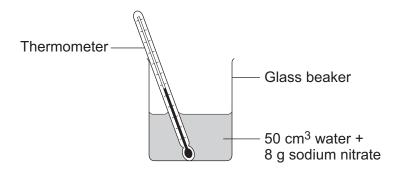




- **5** This question is about temperature changes.
- **5 (a)** A student investigated the temperature change when 8 g of sodium nitrate dissolves in 50 cm³ of water.

Figure 11 shows the apparatus the student used.





The student did the experiment five times. **Table 2** shows the results.

Table	2
-------	---

Experiment	Decrease in temperature of water in °C
1	5.9
2	5.7
3	7.2
4	5.6
5	5.8



5 (a) (i)	Calculate the mean decrease in temperature. Do not use the anomalous result in your calculation.	[2 marks]
	Mean decrease in temperature =	°C
5 (a) (ii)	Suggest one change in the apparatus in Figure 11 which would improve the of the results. Give a reason for your answer.	accuracy
		[2 marks]
	Question 5 continues on the next page	
		Turn over)



5 (b) The student investigated the temperature change when different masses of sodium carbonate were added to 50 cm³ of water at 20 °C.

Table 3 shows the results.

Mass of sodium carbonate in g	Final temperature of solution in °C
2.0	21.5
4.0	23.0
6.0	24.5
8.0	26.0
10.0	26.6
12.0	26.6
14.0	26.6

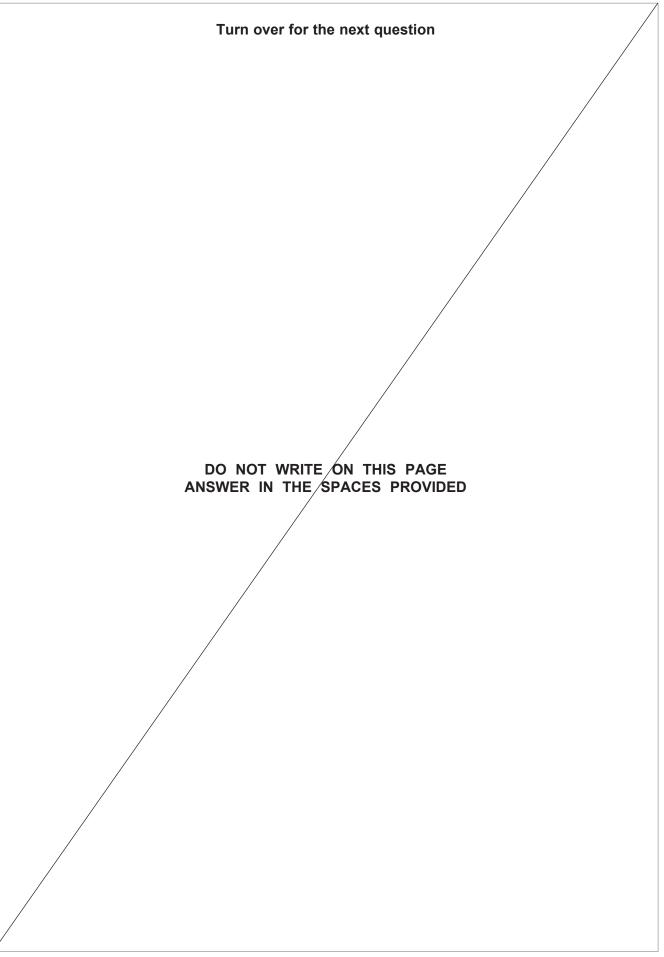
Table 3

Describe the relationship between the mass of sodium carbonate added and the final temperature of the solution.

Use values from **Table 3** in your answer.

[3 marks]

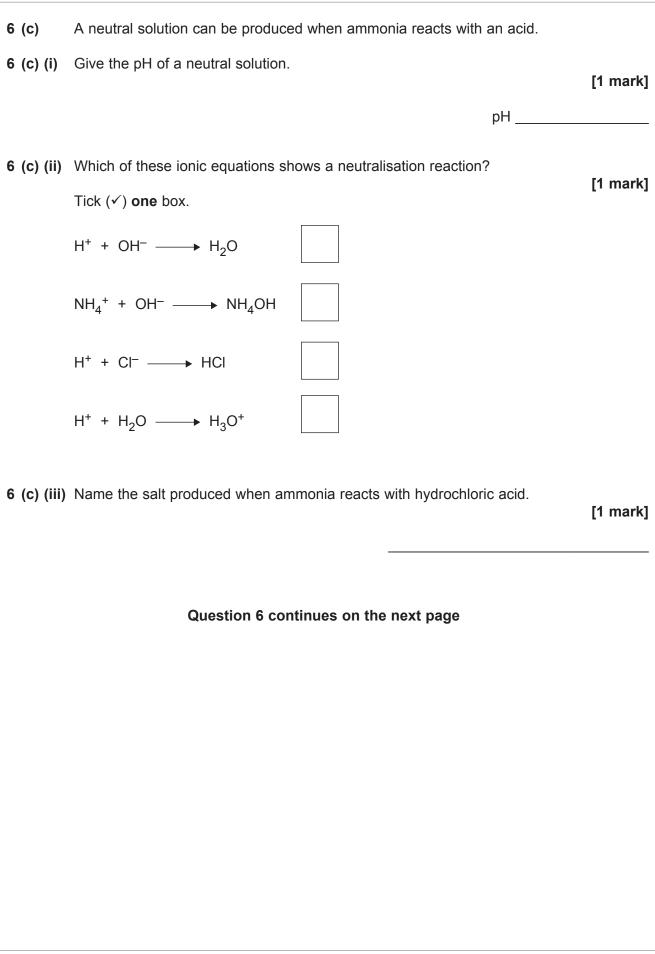






6	This question is about ammonia and fertilisers.	
6 (a)	Ammonia is produced by a reversible reaction.	
	The equation for the reaction is:	
	$N_2 + 3H_2 \rightleftharpoons 2NH_3$	
	Complete the sentence.	[1 mark]
	The forward reaction is exothermic, so the reverse reaction is	·
6 (b)	Calculate the percentage by mass of nitrogen in ammonia (NH ₃). Relative atomic masses (A_r): H = 1; N = 14 You must show how you work out your answer.	[3 marks]
	Percentage by mass of nitrogen =	%





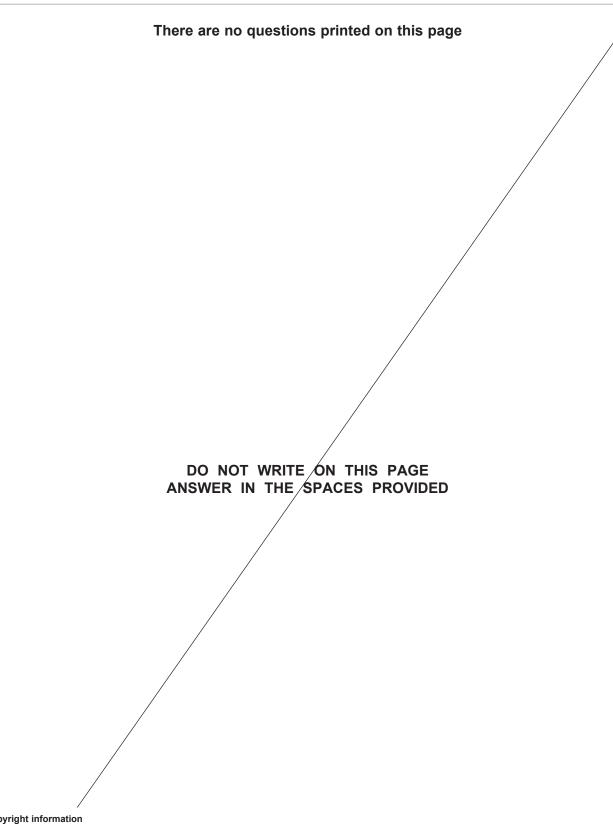


In this question you will be assessed on using good English, organising 6 (d) information clearly and using specialist terms where appropriate. Farmers use ammonium nitrate as a fertiliser for crops. Rainwater dissolves ammonium nitrate in the soil. Some of the dissolved ammonium nitrate runs off into rivers and lakes. Figure 12 shows three graphs A, B and C. The graphs show information about the use of ammonium nitrate as a fertiliser. A hectare is a measurement of an area of land. Figure 12 **Graph A** 9500 9000 Crop yield 8500 in kg per hectare 8000 7500 7000 0 100 200 300 400 500 Mass of ammonium nitrate in kg per hectare Graph B 200 150 Profit in £ per hectare 100 50 0 0 100 200 300 400 500 Mass of ammonium nitrate in kg per hectare **Graph C** 200 Mass of 150 ammonium nitrate 100 running off in kg per 50 hectare 0 0 100 200 300 400 500 Mass of ammonium nitrate in kg per hectare



Use information from graphs A , B and C .	[6 m
	-
Extra space	





Copyright information

For confidentiality purposes, from the November 2015 examination series, acknowledgements of third party copyright material will be published in a separate booklet rather than including them on the examination paper or support materials. This booklet is published after each examination series and is available for free download from www.aqa.org.uk after the live examination series.

Permission to reproduce all copyright material has been applied for. In some cases, efforts to contact copyright-holders may have been unsuccessful and AQA will be happy to rectify any omissions of acknowledgements. If you have any queries please contact the Copyright Team, AQA, Stag Hill House, Guildford, GU2 7XJ.

Copyright © 2016 AQA and its licensors. All rights reserved.

