


Friday 14 June 2019 – Afternoon A Level Mathematics B (MEI)

H640/03 Pure Mathematics and Comprehension

Time allowed: 2 hours



You must have:

- Printed Answer Booklet
- Insert
- You may use:
- a scientific or graphical calculator

INSTRUCTIONS

- Use black ink. HB pencil may be used for graphs and diagrams only.
- Answer **all** the questions.
- Write your answer to each question in the space provided in the Printed Answer Booklet. If additional space is required, you should use the lined page(s) at the end of the Printed Answer Booklet. The question number(s) must be clearly shown.
- You are permitted to use a scientific or graphical calculator in this paper.
- Final answers should be given to a degree of accuracy appropriate to the context.

INFORMATION

- The total mark for this paper is **75**.
- The marks for each question are shown in brackets [].
- You are advised that an answer may receive **no marks** unless you show sufficient detail of the working to indicate that a correct method is used. You should communicate your method with correct reasoning.
- The Printed Answer Booklet consists of 16 pages. The Question Paper consists of 8 pages.

Formulae A Level Mathematics B (MEI) (H640)

Arithmetic series

$$S_n = \frac{1}{2}n(a+l) = \frac{1}{2}n\{2a+(n-1)d\}$$

Geometric series

$$S_n = \frac{a(1-r^n)}{1-r}$$
$$S_{\infty} = \frac{a}{1-r} \text{ for } |r| < 1$$

Binomial series

$$(a+b)^{n} = a^{n} + {}^{n}C_{1}a^{n-1}b + {}^{n}C_{2}a^{n-2}b^{2} + \dots + {}^{n}C_{r}a^{n-r}b^{r} + \dots + b^{n} \qquad (n \in \mathbb{N}),$$

where ${}^{n}C_{r} = {}_{n}C_{r} = {\binom{n}{r}} = \frac{n!}{r!(n-r)!}$
 $(1+x)^{n} = 1 + nx + \frac{n(n-1)}{2!}x^{2} + \dots + \frac{n(n-1)\dots(n-r+1)}{r!}x^{r} + \dots \qquad (|x| < 1, n \in \mathbb{R})$

Differentiation

f(x)	f'(x)
tan kx	$k \sec^2 kx$
secx	sec x tan x
cotx	$-\csc^2 x$
cosecx	$-\csc x \cot x$

Quotient Rule $y = \frac{u}{v}, \frac{dy}{dx} = \frac{v\frac{du}{dx} - u\frac{dv}{dx}}{v^2}$

Differentiation from first principles

$$f'(x) = \lim_{h \to 0} \frac{f(x+h) - f(x)}{h}$$

Integration

$$\int \frac{f'(x)}{f(x)} dx = \ln|f(x)| + c$$

$$\int f'(x) (f(x))^n dx = \frac{1}{n+1} (f(x))^{n+1} + c$$

Integration by parts $\int u \frac{dv}{dx} dx = uv - \int v \frac{du}{dx} dx$

Small angle approximations

 $\sin\theta \approx \theta$, $\cos\theta \approx 1 - \frac{1}{2}\theta^2$, $\tan\theta \approx \theta$ where θ is measured in radians

Trigonometric identities

 $\sin(A \pm B) = \sin A \cos B \pm \cos A \sin B$ $\cos(A \pm B) = \cos A \cos B \mp \sin A \sin B$ $\tan(A \pm B) = \frac{\tan A \pm \tan B}{1 \mp \tan A \tan B} \qquad \left(A \pm B \neq (k + \frac{1}{2})\pi\right)$

Numerical methods

Trapezium rule: $\int_{a}^{b} y \, dx \approx \frac{1}{2}h\{(y_{0} + y_{n}) + 2(y_{1} + y_{2} + \dots + y_{n-1})\}, \text{ where } h = \frac{b-a}{n}$ The Newton-Raphson iteration for solving f(x) = 0: $x_{n+1} = x_n - \frac{f(x_n)}{f'(x_n)}$

3

Probability

$$P(A \cup B) = P(A) + P(B) - P(A \cap B)$$

$$P(A \cap B) = P(A)P(B \mid A) = P(B)P(A \mid B) \quad \text{or} \quad P(A \mid B) = \frac{P(A \cap B)}{P(B)}$$

Sample variance

$$s^{2} = \frac{1}{n-1}S_{xx}$$
 where $S_{xx} = \sum (x_{i} - \bar{x})^{2} = \sum x_{i}^{2} - \frac{(\sum x_{i})^{2}}{n} = \sum x_{i}^{2} - n\bar{x}^{2}$

Standard deviation, $s = \sqrt{\text{variance}}$

The binomial distribution

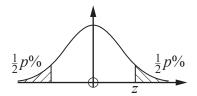
If $X \sim B(n, p)$ then $P(X = r) = {}^{n}C_{r}p^{r}q^{n-r}$ where q = 1-pMean of X is np

Hypothesis testing for the mean of a Normal distribution

If
$$X \sim N(\mu, \sigma^2)$$
 then $\overline{X} \sim N\left(\mu, \frac{\sigma^2}{n}\right)$ and $\frac{\overline{X} - \mu}{\sigma/\sqrt{n}} \sim N(0, 1)$

Percentage points of the Normal distribution

р	10	5	2	1
Z	1.645	1.960	2.326	2.576



Kinematics

Motion in a straight line

v = u + at $s = ut + \frac{1}{2}at^{2}$ $s = \frac{1}{2}(u + v)t$ $v^{2} = u^{2} + 2as$ $s = vt - \frac{1}{2}at^{2}$ $s = vt - \frac{1}{2}at^{2}$ $s = vt - \frac{1}{2}at^{2}$

Motion in two dimensions

Answer all the questions.

Section A (60 marks)

1 The function f(x) is defined for all real x by

$$f(x) = 3x - 2.$$

- (a) Find an expression for $f^{-1}(x)$. [2]
- (b) Sketch the graphs of y = f(x) and $y = f^{-1}(x)$ on the same diagram. [2]
- (c) Find the set of values of x for which $f(x) > f^{-1}(x)$. [2]
- 2 (a) Find the transformation which maps the curve $y = x^2$ to the curve $y = x^2 + 8x 7$. [4]
 - (b) Write down the coordinates of the turning point of $y = x^2 + 8x 7$. [1]

3 (a) Express
$$\frac{1}{(x+2)(x+3)}$$
 in partial fractions. [3]

- (b) Find $\int \frac{1}{(x+2)(x+3)} dx$ in the form 1 (f(x)) + c, where c is the constant of integration and f(x) is a function to be determined. [3]
- 4 In this question you must show detailed reasoning.

Show that
$$\frac{1}{\sqrt{10} + \sqrt{11}} + \frac{1}{\sqrt{11} + \sqrt{12}} + \frac{1}{\sqrt{12} + \sqrt{13}} = \frac{3}{\sqrt{10} + \sqrt{13}}.$$
 [3]

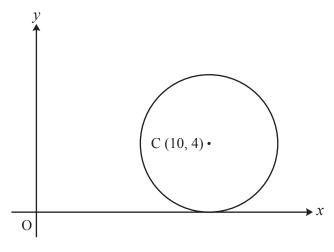
5 A student's attempt to prove by contradiction that there is no largest prime number is shown below.

If there is a largest prime, list all the primes. Multiply all the primes and add 1. The new number is not divisible by any of the primes in the list and so it must be a new prime.

The proof is incorrect and incomplete. Write a correct version of the proof.

[3]

6 A circle has centre C (10, 4). The x-axis is a tangent to the circle, as shown in Fig. 6.





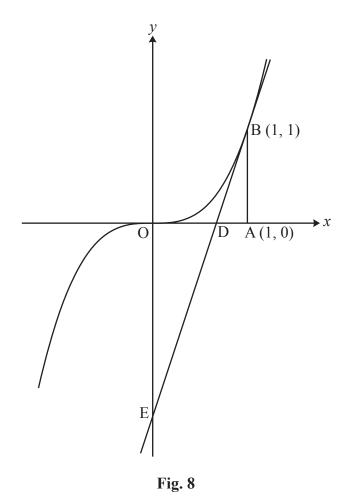
(a) Find the equation of the circle. [2]
(b) Show that the line y = x is not a tangent to the circle. [4]
(c) Write down the position vector of the midpoint of OC. [1]

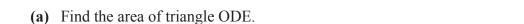
7 In this question you must show detailed reasoning.

- (a) Express $\ln 3 \times \ln 9 \times \ln 27$ in terms of $\ln 3$. [2]
- (b) Hence show that $\ln 3 \times \ln 9 \times \ln 27 > 6$. [2]

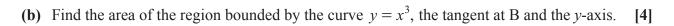
8 In this question you must show detailed reasoning.

A is the point (1, 0), B is the point (1, 1) and D is the point where the tangent to the curve $y = x^3$ at B crosses the x-axis, as shown in Fig. 8. The tangent meets the y-axis at E.





[6]



9 In this question you must show detailed reasoning.

The curve $xy + y^2 = 8$ is shown in Fig. 9.

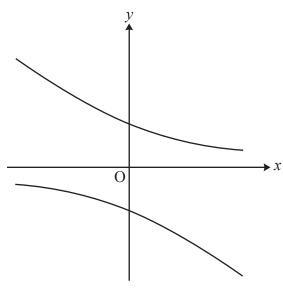


Fig. 9

Find the coordinates of the points on the curve at which the normal has gradient 2. [6]

- 10 Show that $f(x) = \frac{e^x}{1 + e^x}$ is an increasing function for all values of x. [4]
- 11 By using the substitution $u = 1 + \sqrt{x}$, find $\int \frac{x}{1 + \sqrt{x}} dx$. [6]

Answer all the questions.

Section B (15 marks)

The questions in this section refer to the article on the Insert. You should read the article before attempting the questions.

- 12 Show that the equation of the line in Fig. C2 is ry + hx = hr, as given in line 24. [2]
- 13 (a) (i) Show that the cross-sectional area in Fig. C3.2 is $\pi x(2r-x)$. [2]
 - (ii) Hence show that the cross-sectional area is $\frac{\pi r^2}{h^2}(h^2 y^2)$, as given in line 37. [2]

(b) Verify that the formula
$$\frac{\pi r^2}{h^2}(h^2 - y^2)$$
 for the cross-sectional area is also valid for

- (i) Fig. C3.1, [1]
- (ii) Fig. C3.3. [1]

14 (a) Express
$$\lim_{\delta y \to 0} \sum_{0}^{h} (h^2 - y^2) \delta y$$
 as an integral. [1]

- (b) Hence show that $V = \frac{2}{3}\pi r^2 h$, as given in line 41. [3]
- 15 A typical tube of toothpaste measures 5.4 cm across the straight edge at the top and is 12 cm high. It contains 75 ml of toothpaste so it needs to have an internal volume of 75 cm^3 .

Comment on the accuracy of the formula $V = \frac{2}{3}\pi r^2 h$, as given in line 41, for the volume in this case. [3]

END OF QUESTION PAPER



Copyright Information

OCR is committed to seeking permission to reproduce all third-party content that it uses in its assessment materials. OCR has attempted to identify and contact all copyright holders whose work is used in this paper. To avoid the issue of disclosure of answer-related information to candidates, all copyright acknowledgements are reproduced in the OCR Copyright Acknowledgements Booklet. This is produced for each series of examinations and is freely available to download from our public website (www.ocr.org.uk) after the live examination series. If OCR has unwittingly failed to correctly acknowledge or clear any third-party content in this assessment material, OCR will be happy to correct its mistake at the earliest possible opportunity.

For queries or further information please contact The OCR Copyright Team, The Triangle Building, Shaftesbury Road, Cambridge CB2 8EA.

OCR is part of the Cambridge Assessment Group; Cambridge Assessment is the brand name of University of Cambridge Local Examinations Syndicate (UCLES), which is itself a department of the University of Cambridge.



Friday 14 June 2019 – Afternoon A Level Mathematics B (MEI)

H640/03 Pure Mathematics and Comprehension

Insert

Time allowed: 2 hours

INFORMATION

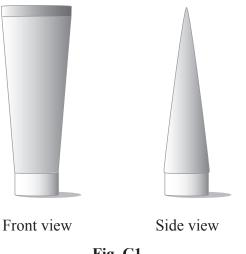
- This Insert contains the article for Section B.
- This document consists of **4** pages.

INSTRUCTION TO EXAMS OFFICER/INVIGILATOR

• Do not send this Insert for marking; it should be retained in the centre or recycled. Please contact OCR Copyright should you wish to re-use this document.

Modelling a tube

Products such as toothpaste and hand cream are often sold in tubes which have a circular cross-section at the end which has the opening for the product to be dispensed. The other end of the tube is closed and is a straight line. The front view and side view of such a tube are shown in Fig. C1. The circular end will be defined to be the bottom end of the tube and the straight line end will be defined to be the top end.





There is no simple formula for the volume of a tube of this shape, but a good approximation can be derived using mathematical modelling.

The cross-section at the bottom of the tube is a circle; the cross-section at the top is a straight line. Observation of tubes suggests that they are made by starting with a cylinder and closing one end by bringing the sides together in a straight line. This means that the tube will have a volume smaller 10 than the cylinder that was used when making it. If the base radius of the tube is r, the height is h and the volume is V then

 $V \leq \pi r^2 h$.

Modelling assumptions

The following table lists the modelling assumptions which will be made, together with some 15 comments justifying each of them.

Modelling assumption	Comments
The perimeter of the cross-section of the tube is constant all the way up.	This follows from starting with a cylinder to make the tube.
The nozzle at the bottom of the tube and the cap will be ignored.	Experience suggests that the nozzle and cap are not filled with the product when the tube is first opened so their volumes are not relevant.
The front width of the tube increases at a constant rate from the bottom end to the top end.	Observation suggests that this is a good approximation.
The side width of the tube decreases at a constant rate from the bottom end to the top end.	This situation is shown in Fig. C2; observation suggests that this is a close approximation for tubes of typical sizes.

Modelling the cross-section

Taking the *y*-axis as the axis of symmetry of the tube and looking at the tube from the side, as shown in Fig. C2, means that the side width of the tube is 2x at height *y*.

When y = 0, x = r and when y = h, x = 0.

Assuming that the relationship between x and y is linear means that the side width decreases at a constant rate as y increases; this leads to ry + hx = hr.

The cross-section at the bottom of the tube is a circle, as shown in Fig. C3.1; at the top of the tube, the cross-section is a line, as shown in Fig. C3.3.

2x

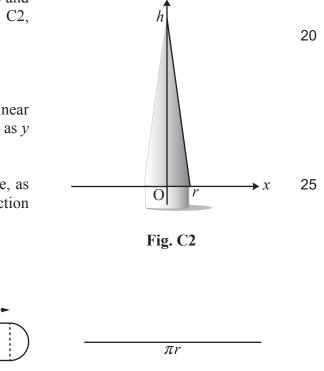


Fig. C3.1



Fig. C3.3

The exact 'oval' shape of the cross-section at intermediate points is not easy to determine, so a simple approximation for the shape is used.

When the width of the tube is 2*x*, the cross-section will be modelled as a rectangle with semicircular 30 ends, as shown in Fig. C3.2. The radius of the semicircular ends is *x*. To ensure that the total perimeter of the cross-section is a constant, the length, *l*, of the rectangular part of the cross-section is given by $l = \pi (r-x)$. It can be shown that this ensures that the front width of the tube increases at a constant rate as *y* increases, as required by the modelling assumptions.

Calculating the volume

Finding the area of the cross-section shown in Fig. C3.2 and using ry + hx = hr gives the cross-sectional area in terms of y as $\frac{\pi r^2}{h^2}(h^2 - y^2)$.

Imagine slicing the tube into thin horizontal slices, with cross-section as shown in Fig. C3.2 and thickness δy . The volume of the tube is given by $\sum_{0}^{h} \frac{\pi r^2}{h^2} (h^2 - y^2) \delta y$; since *r* and *h* are constants

for the tube, this can be written as $\frac{\pi r^2}{h^2} \sum_{0}^{h} (h^2 - y^2) \delta y$.

Taking the limit as $\delta y \to 0$ and evaluating the resulting integral gives $V = \frac{2}{3}\pi r^2 h$. This is less than the volume of the cylinder, $\pi r^2 h$, as expected.

35

40



Copyright Information

OCR is committed to seeking permission to reproduce all third-party content that it uses in its assessment materials. OCR has attempted to identify and contact all copyright holders whose work is used in this paper. To avoid the issue of disclosure of answer-related information to candidates, all copyright acknowledgements are reproduced in the OCR Copyright Acknowledgements Booklet. This is produced for each series of examinations and is freely available to download from our public website (www.ocr.org.uk) after the live examination series.

4

If OCR has unwittingly failed to correctly acknowledge or clear any third-party content in this assessment material, OCR will be happy to correct its mistake at the earliest possible opportunity.

For queries or further information please contact The OCR Copyright Team, The Triangle Building, Shaftesbury Road, Cambridge CB2 8EA.

OCR is part of the Cambridge Assessment Group; Cambridge Assessment is the brand name of University of Cambridge Local Examinations Syndicate (UCLES), which is itself a department of the University of Cambridge.